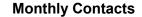


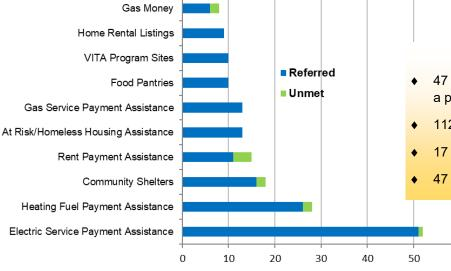
## CALL 2-1-1 Quarterly Data Report January - March 2023

# Wexford & Missaukee Counties

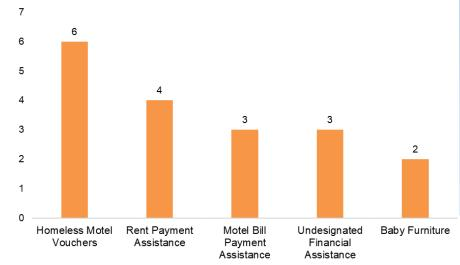


# 250 200 150 69 84 116 100 50 January February March

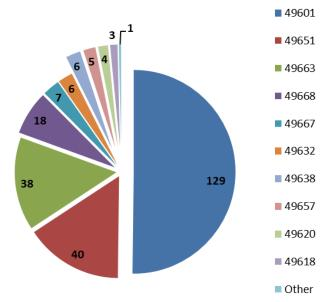
### **Top 10 Service Requests**



### **Top 5 Unmet Requests**



### **Contacts by Zip Code**



### **Additional Contact Statistics**

- 47 contacts involved a household with children ages 0-5 or a pregnant woman
- ♦ 112 individuals stated currently receiving SNAP benefits
- ◆ 17 individuals/household members identified as a veteran
- 47 individuals served age 60 or older

### **Top 5 Agencies Referred**

Michigan Dept. of Health and Human Services - 57

Love INC—Wexford and Osceola Counties - 56

Salvation Army - Wexford/Missaukee/Kalkaska - 52

Northwest Michigan Community Action Agency - 50

Michigan State Housing Development Authority - 15

### **Community Resource Directory Updates**

In the 2nd quarter of FY23, CALL completed the annual review/update of resource records for 17 agencies in Wexford and Missaukee counties - 19% of the total agency records for the counties.