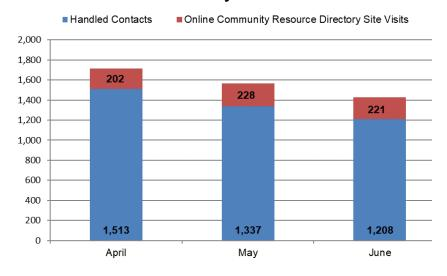
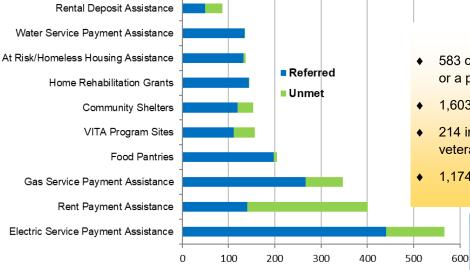
CALL 2-1-1 Quarterly Data Report April - June 2023

Muskegon County

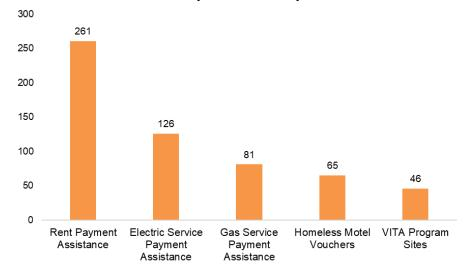
Monthly Contacts



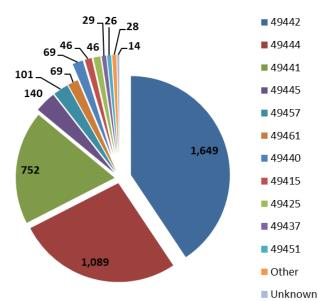
Top 10 Service Requests



Top 5 Unmet Requests



Contacts by Zip Code



Additional Contact Statistics

- 583 contacts involved a household with children ages 0-5 or a pregnant woman
- 1,603 individuals stated currently receiving SNAP benefits
- 214 individuals/household members identified as a veteran
- 1,174 individuals served age 60 or older

Top 10 Agency Referrals

- * Mich. Dept. of Health & Human Services 635
- Mid Michigan Community Action Agency 318
- Community enCompass 269
- Salvation Army Muskegon 241
- United Way for Southeastern Michigan 239

This quarter CALL completed the annual review/ update of resource records for **46** agencies in Muskegon County - **23%** of the total agency records for the county.

In addition, **2** new agencies and **2** new programs were added to the community resource directory.